



PERA 2018 Legislative Proposals

January 12, 2018



PERA 2018 Legislative Proposals

	Police & Fire	General	Correctional
Full Funding Within 25 Years?	Yes Yes		Yes
Increased Funding Required?	Yes	No	No
Broad Stakeholder Support?	Yes	Yes	Yes
Member Groups	MPPOA MPFF	AFSCME 5 AFSCME 65 Teamsters 320 PEPSA MMRA SEIU*	AFSCME 5 Teamsters 320 LELS MNPEA
Employer Groups	AMC - AMC - AMC - AMC		AMC MICA

^{*}SEIU was supportive of most changes, including the COLA change, but was not ready to support the early retirement augmentation change.



Investment Return and Other Economic Assumptions

- PERA's Board reaffirmed its 2017 position to adopt the 7.5% investment return, 2.5% inflation, and 3.5% total payroll growth assumptions.
- The fund's actuary, Gabriel Roeder Smith & Co., believes the 8.0% statutory rate is "outside of the reasonable range for PERA valuations as of July 1, 2017".*
- PERA has used 7.5% for accounting purposes in its FY16 and FY17 CAFR.
- All results within this presentation are based on a 7.5% investment return.

^{*} GRS letter to PERA dated September 11, 2017





PERA 2018
Police & Fire Plan
Legislative Proposal



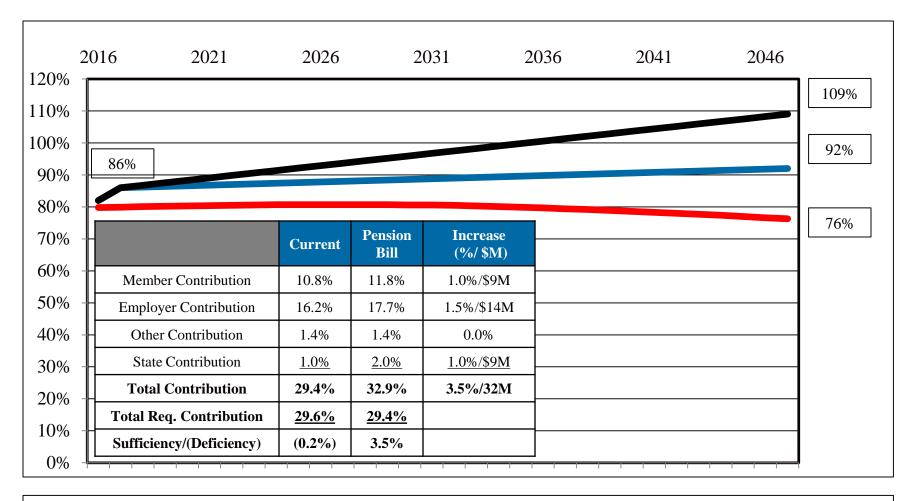
Police & Fire Plan – 2018 Legislative Proposal

	Current Plan Provision	2017 Pension Bill
Amortization Period	2043	2047
Postretirement Increases	1% is in effect, 2.5% projected to start in 2066	Eliminate Trigger (Fixed 1%)
Member Contribution Rate	10.8%	11.3% effective 1/1/18, 11.8% effective 1/1/19
Employer Contribution Rate	16.2%	16.95% effective 1/1/18, 17.7% effective 1/1/19
State Contributions	\$9M/year until both PERA P&F and MSRS State Patrol reach 90% funding	An additional \$4.5M in FY18, \$4.5M in FY19, and \$9M/year thereafter

PERA's board affirmed support for the provisions in the 2017 pension bill, including support of additional funding provided by the legislature. It is presumed that the contribution increase effective dates will be changed by one year.



Police & Fire Plan – Projected Funding Ratios and Contributions



Black line Projection based on 2017 Valuation – Pension Bill (No Trigger – 1% Fixed COLA)

Blue line: Projection based on 2017 Valuation – No Changes (2066 Trigger Date) **Red line:** Projection based on 2016 Valuation – No Changes (No Trigger Date)



GASB Whiplash (in \$B, Police & Fire Only)

	2015	2016	2017
Total Pension Liability	\$8.5	\$11.1	\$9.3
Fiduciary Net Position (Assets)	_7.4	<u>7.1</u>	7.9
Net Pension Liability (NPL)	\$1.1	\$4.0	\$1.4
Funded Ratio	87%	64%	85%

- 1. GASB liability volatility can be significantly larger than asset volatility.
- 2. Rating agencies noticed the 2016 results and have issued negative outlooks to cities and school districts.
- 3. The legislative proposals helps address rating agency concerns.

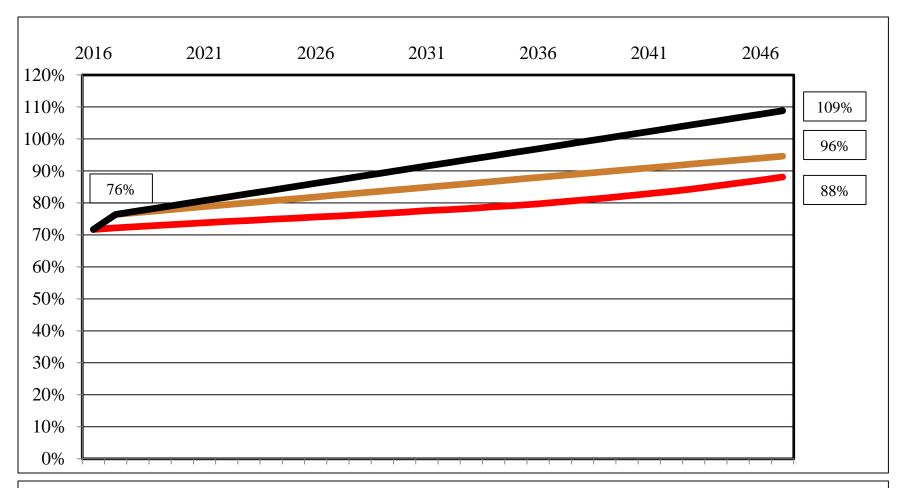




PERA 2018
General Employees Plan
Legislative Proposal



General Employees Plan – Projected Funding Ratios



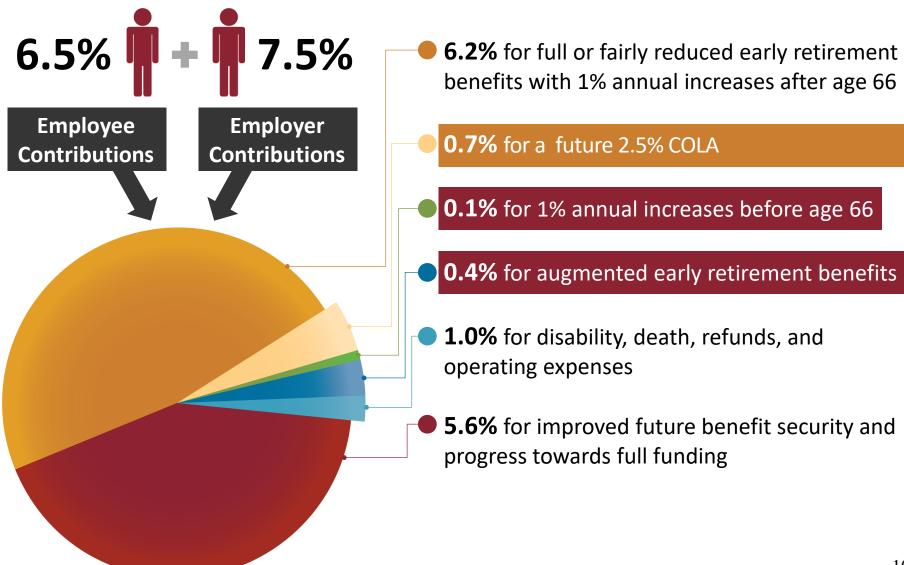
Black line: PERA Proposal

Orange line: Projection based on 2017 Valuation – No Changes (2045 Trigger Date)

Red line: Projection based on 2016 Valuation – No Changes (2053 Trigger Date)

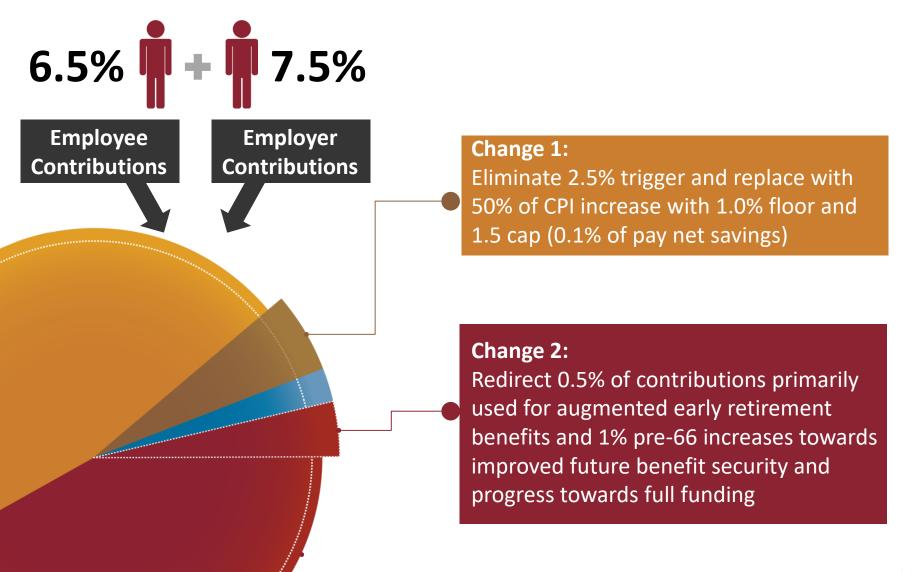


General Employees Plan – Current Contribution Allocation





General Employees Plan – 2018 Legislative Proposal





General Employees Plan – 2018 Legislative Proposal

	Members Affected	Current Plan Provision	2017 Legislature Proposal	2018 PERA Proposal
Amortization Period	None	2033	2047	2047
Early Retirement Augmentation	Early Retirees	3.0% if hired < 7/1/06; 2.5% if hired > 6/30/06	Eliminate	Eliminate
Early Retirement COLAs	Early Retirees	1% with 2.5% trigger	Eliminate	Eliminate
Terminated Member Deferred Augmentation	Pre 2012 Terminated Members	1% if termed < 2012; 0% if termed > 2011	Eliminate	Eliminate
Interest Rate on Refunds	Terminated Members	4%	3%	3%
Postretirement Increases	All	1% with 2.5% trigger	1% with no trigger	1% floor 50% of CPI 1.5% cap
			MSRS Proposal	1% for 5 years, 1.5% thereafter
Neither the 2017 Legislative Proposal nor the 2018 PERA Proposal includes funding changes.		TRA Proposal	1% for 5 years, then 5-year phase-in up to 1.5%	

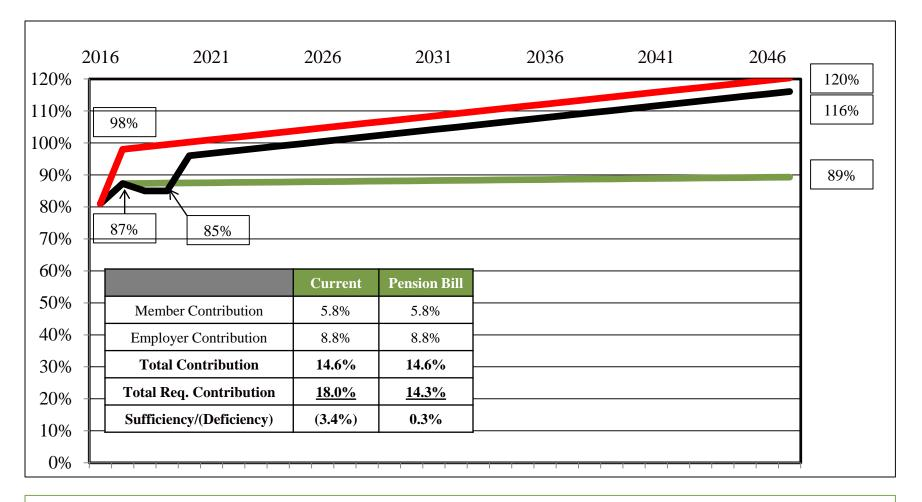




PERA 2018
Correctional Plan
Legislative Proposal



Correctional Plan – Projected Funding Ratios and Contributions



Red line: Projection based on 2017 Valuation – Pension Bill (**No Trigger - 1.5% Fixed COLA**)

Black line Projection based on 2017 Valuation – PERA proposal with hypothetical trigger off in 2020

Green line: Projection based on 2017 Valuation – No Changes (Assumes 2.5% for all years)



Correctional Plan – 2018 Legislative Proposal

Funding Status	Current Plan Provision	PERA 2018 Proposal	2017 Legislature Proposal
From now until the funding ratio drops below 80% once or 85% twice	2.5%	100% of CPI, 1% floor, 2.5% cap	1.5%
If/when funding ratio drops below 80% once or 85% twice	1.0%	100% of CPI, 1% floor, <u>1.5%</u> cap	1.5%
If/when plan regains 90%	2.5%	100% of CPI, 1% floor, <u>1.5%</u> cap	1.5%

The proposal:

- 1. Avoids reducing benefits, unless it is necessary to do so.
- 2. Ensures that increases do not exceed inflation (unless CPI < 1%).
- 3. Eliminates a future trigger to a higher benefit.
- 4. Improves intergenerational equity.
- 5. Ensures funding improvement whether assumptions are met or not.